## Index

TECHNICAL SPECIFICATIONS	2
BENDING RADIUS	2
PHOTOMETRIC INFORMATION	3
POWER CONSUMPTION	3
MAXIMUM CABLE LENGTH	4
POWER AND CONNECTION DIAGRAM	5
AREA ADVICE	б
SYMBOLS	7

### Side Deco Colour

The liniLED<sup>®</sup> Side Deco LED strip (IP40) is a high quality, flexible LED strip with a unique co-extrusion technology. The built-in reflection guarantees an optimal light effect from the side. Therefore the liniLED<sup>®</sup> Side Deco LED strip is ideal for indoor and outdoor usage in round shaped coves, around pillars, etc.

In addition to the colours red, green, blue and amber, the liniLED® Side Deco LED strips are also available in white colours: Ultra Warm White 2400K, Extra Warm White 2700K, Warm White 3000K, Natural White 4000K and Cold White 6500K.

In order to power liniLED<sup>®</sup> products safely, it is absolutely necessary to operate them with an electronically stabilized power supply protected against short circuits, overload and overheating.

To ease the luminaire/ installation approval, electronic control gear for liniLED<sup>®</sup> products should carry the CE mark. Preferably a controller from the liniLED<sup>®</sup> Control Range. In Europe, the declarations of conformity must include the following standards: CE: EN 55015, IEC 61547 and IEC 61000-3-2. For the latest version of this datasheet, visit our website: www.liniLED.com

#### Available colours



# Description

liniLED<sup>®</sup> Side Red Deco liniLED<sup>®</sup> Side Green Deco liniLED<sup>®</sup> Side Blue Deco liniLED<sup>®</sup> Side Amber Deco



USPs

Made in Europe

Dimmable

Plug & Play

Unique co-extrusion technology (hollow chamber)

UV, frost, seawater & chlorine vapour resistant

Very flexible (bend radius > 30 mm)

Available in various white colours Extensive range of accessories

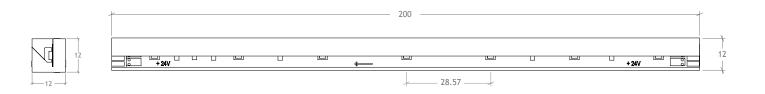
Effective heat dissipation Excellent lumen/ Watt ratio Available in long lengths

IP40 (IP68 with the liniLED® Cast joint or Top Welded Connector)

## **Technical specifications**

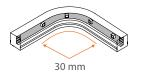
		_						
	Red	Green	Blue	Amber				
Product code [m]	11762	11763	11764	11761				
Power (24 V DC)	4.4 W/m	2.5 W/m	1.7 W/m	4.4 W/m				
Power (25 V DC)	4.6 W/m	2.6 W/m	1.8 W/m	4.6 W/m				
Luminous flux	38 lm/m	93 lm/m	13 lm/m	30 lm/m				
Luminous efficiency	9 lm/W	37 lm/W	8 lm/W	7 lm/W				
Wave length	617 nm	469 nm	525 nm	587 nm				
Spool length	Max. 50 m							
Section length	20 cm							
LED	TopLED <sup>®</sup> long l	life						
Number of LEDs	7 per section /	35 per metre						
Max. connection length	20 m							
Operation voltage	24 V DC	24 V DC						
Max. operation voltage	25 V DC	25 V DC						
Beam angle	55°	55°						
Dimensions	12x12 mm							
Dimmable	PWM dimming	j, 24 V DC Common An	iode					
Material	PVC (for chemi	cal resistance please v	isit our website www.l	iniLED.com)				
Weight	150 gram per r	netre						
Expected lifetime	B50/L50 > 50,0	B50/L50 > 50,000 hours @ $T_c = 40 ^{\circ}C$						
Degree of protection (IP)	IP40 (IP68 with	mirror welded conne	ctor)					
Storage temperature	-20 °C 55 °C							
Operation temperature	-30 °C 55 °C <sup>1</sup>							
Minimal bending radius	30 mm							

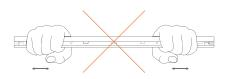
 $^{1}$  Max. connection length between -30 °C and -20 °C is 14 metres.

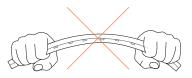


## **Bending radius**

Maximum bending radius is 30 mm. Solely bend up or downward. Do not compress, stretch or bend the LED strip sideways.





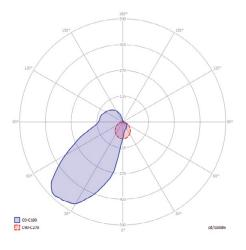


### **Photometric information**

In the process of lighting design and calculations, the luminous flux and beam angle alone are not enough information to create a representative and realistic calculation or render. There is one set of photometric files for a one metre length of LED strip and one for a segment length, that corresponds to the cutting length of each LED strip type. Using the one metre data, quick calculations and long lengths can be simulated with photometric software. The segment data allows very detailed simulations, even curved lines can be approached in high detail.

The information on the website is available in two different file formats:

- Eulumdat (\*.ldt)
- IES LM-63-1995 (\*.ies)



### **Power consumption**

To power the liniLED<sup>®</sup> LED strips and lighting fixtures, a power supply from the liniLED<sup>®</sup> Power assortment can be selected. Selection of the correct power supply must be done by taking the total requested power and the environment into account.

The total power consumption can be calculated by summing the requested power of all connected products. To calculate the power consumption of a single length of LED strip, use the equation below. The typical equation is valid if the product is supplied by a 24 V DC constant voltage power supply. If the output voltage of a power supply is increased, the power consumption will increase with the same ratio and needs to be corrected by using the optional part of the equation found between brackets.

$$P_{\text{STRIP}} = P_{\text{PRODUCT}} \times X_{\text{LENGTH}} \times 110\% \left[ \times \frac{U_{\text{SUPPLY}}}{24} \right]$$

 $\mathbf{P}_{_{ctrain}}$  Calculated power consumption of one LED strip in Watt

*P*<sub>PRODUCT</sub> Typical power consumption in Watt per metre of the selected LED strip This value can be found under 'Product characteristics' on page 2
*X*<sub>LENGTH</sub> Length of the connected LED strip in metres
Safety margin to buffer differences over all production batches

Optional:

<b>U</b> <sub>SUPPLY</sub>	Set supply voltage of the power supply in Volt
24	Nominal supply voltage of liniLED® in Volt

## Maximum cable length

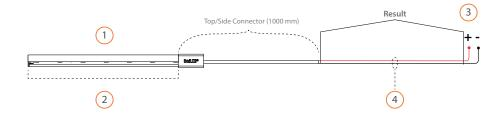
1 = Select colour temperature.

2 = Select LED strip length.

**3** = Select output voltage.

4 = Select cable cross section.

Result = Maximum cable length based on the cable thickness and power supply voltage.



#### 1. Colour temperature Red - Amber

2. LED strip length	length 1 m		2 m		5 m		10 m		
3. Output voltage		24 V DC	25 V DC						
4. Cable cross section	<b>0.50 mm²</b> - 0.035 Ω/m	69.1 m	133.9 m	12.8 m	25.7 m	5.7 m	12.2 m	2.2 m	5.4 m
	<b>0.75 mm²</b> - 0.023 Ω/m	104.0 m	201.5 m	19.2 m	38.7 m	8.6 m	18.4 m	3.3 m	8.2 m
	<b>1.00 mm² -</b> 0.018 Ω/m	138.3 m	267.9 m	25.6 m	51.5 m	11.5 m	24.4 m	4.4 m	10.9 m
	<b>1.50 mm²</b> - 0.012 Ω/m	208.0 m	403.0 m	38.5 m	77.5 m	17.3 m	36.8 m	6.7 m	16.4 m
	<b>2.50 mm</b> <sup>2</sup> - 0.007 Ω/m	346.2 m	670.7 m	64.1 m	128.9 m	28.8 m	61.2 m	11.2 m	27.4 m

#### 1. Colour temperature

# Blue

2. LED strip length		1 m		2 m		5 m		10 m	
3. Output voltage		24 V DC	25 V DC	24 V DC	25 V DC	24 V DC	25 V DC	24 V DC	25 V DC
4. Cable cross section	<b>0.50 mm²</b> - 0.035 Ω/m	181.0 m	348.7 m	35.1 m	68.7 m	16.9 m	33.7 m	7.8 m	16.2 m
	<b>0.75 mm²</b> - 0.023 Ω/m	272.3 m	524.6 m	52.9 m	103.3 m	25.4 m	50.7 m	11.7 m	24.3 m
	<b>1.00 mm²</b> - 0.018 Ω/m	362.0 m	697.4 m	70.3 m	137.4 m	33.8 m	67.4 m	15.6 m	32.4 m
	<b>1.50 mm²</b> - 0.012 Ω/m	544.6 m	1049.2 m	105.8 m	206.7 m	50.9 m	101.4 m	23.5 m	48.7 m
	<b>2.50 mm²</b> - 0.007 Ω/m	906.3 m	1746.1 m	176.1 m	344.0 m	84.8 m	168.8 m	39.2 m	81.2 m

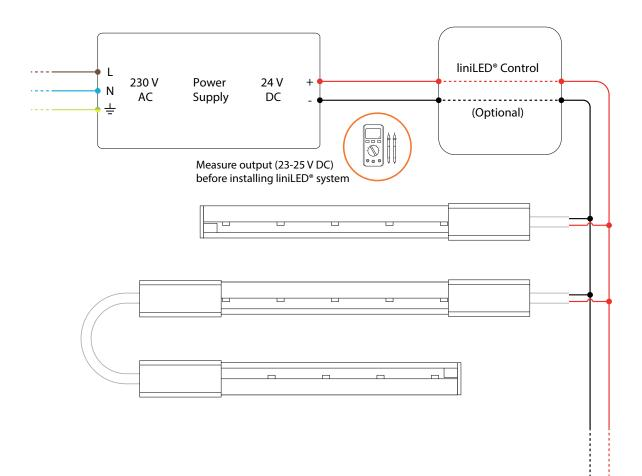
#### 1. Colour temperature

#### Green

2. LED strip length		1 m		2 m		5 m		10 m	
3. Output voltage		24 V DC	25 V DC	24 V DC	25 V DC	24 V DC	25 V DC	24 V DC	25 V DC
4. Cable cross section	<b>0.50 mm²</b> - 0.035 Ω/m	122.6 m	236.7 m	23.5 m	46.3 m	11.1 m	22.5 m	4.9 m	10.6 m
	<b>0.75 mm²</b> - 0.023 Ω/m	184.5 m	356.1 m	35.3 m	69.6 m	16.7 m	33.8 m	7.3 m	15.9 m
	<b>1.00 mm² -</b> 0.018 Ω/m	245.3 m	473.4 m	47.0 m	92.6 m	22.2 m	45.0 m	9.8 m	21.2 m
	<b>1.50 mm²</b> - 0.012 Ω/m	369.0 m	712.2 m	70.7 m	139.3 m	33.4 m	67.7 m	14.7 m	31.9 m
	<b>2.50 mm²</b> - 0.007 Ω/m	614.2 m	1185.3 m	117.7 m	231.9 m	55.6 m	112.7 m	24.6 m	53.1 m

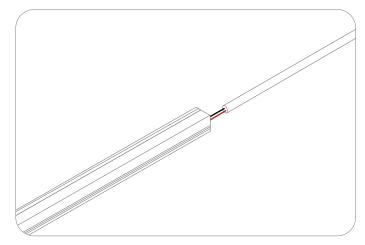
▲ Note: Calculations are based on a standard connector with 1 metre cable (0.5 mm<sup>2</sup>).

## Power and connection diagram

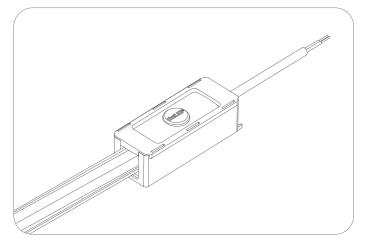


## Area advice

Depending on the installation area of the liniLED<sup>®</sup> LED strip we offer a range of IP40 and IP68 solutions to cope with external factors. Below the different connectors are displayed for use in different environments. See corresponding pages or individual product manual for further instructions.

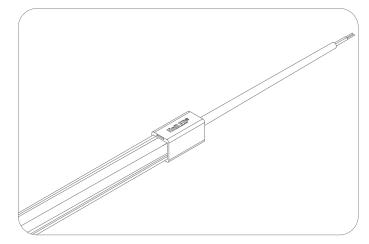




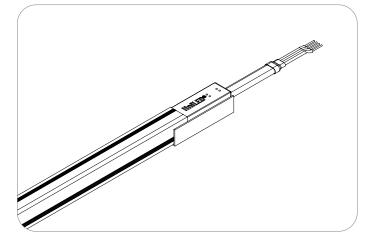


Wet environment | (IP68) | liniLED<sup>®</sup> Cast Joint IP68 Product code: 11533

See Manual liniLED® Cast Joint IP68 for installation instructions.



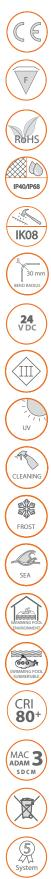
Indoor environment | (IP40) | IiniLED<sup>®</sup> Side Connector set. Product code: 11202 (1 m), 11203 (5 m)



Submersible, chlorine resistant | (IP68) | Welded Connector Product code: 12293 1m 12294 5m

The connector is pre-assembled to the LED strip.

## **Symbols**



Manufacturer's declaration that the product meets the applicable EC directives.

Suitable for mounting on all surfaces and suitable to cover with insulating material.

Restriction of Hazardous Substances (RoHS): product complies with the RoHS directive and each homogeneous material does not exceed the limits for the materials mentioned under the RoHS directive (Pb, Hg, Cd, Cr6+, PBB and PBDE).

This product can be both IP40 and IP68 depending on the configuration and application. See the documentation for the exact IP rating.

Protected against impact energy of 5 joules.

Bending of the LED strip is possible with a radius of  $\geq$  30 millimetres in the specified direction.

Operating voltage of 24 V DC.

Electrical appliance class III: this product is designed to be supplied from an extra-low voltage ( $\leq 60.0$  V DC or  $\leq 42.4$  V AC).

Product is resistant against ultraviolet (UV) light or sunlight. Non-UV resistant products can degrade or discolour fast when exposed to UV light.

Product can be cleaned with normal cleaning agents.

This product can be stored and used below 0 degrees Celsius. Verify the minimum storage and operating temperature in the datasheet or manual for the lowest temperature allowed.

This product can be applied in seawater and its environment. Elements in seawater will have no harmful effect on the product. For chemical specifications of these elements see the liniLED<sup>®</sup> material sheet. Verify the IP rating for proper use.

This product can be applied inside swimming pool environments. Elements in the air will have no harmful effect on the product. For chemical specifications of these elements see the liniLED<sup>®</sup> material sheet. Verify IP rating for proper use.

This product is available on request and can be applied submerged in swimming pools and their environment. Disinfectants will have no harmful effect on the product. For chemical specifications of these elements see the liniLED® material sheet. Verify IP rating for proper use.

The CRI value of this product is 80 or higher.

The binning tolerance of this product is 3 MacAdam.

This product needs to be disposed of separately from normal household waste so it can be recycled. Verify the IP rating for proper use.

System guarantee of 5 years when the complete system consist of liniLED® products with the 5 years system warranty logo. Terms & conditions apply.

# **liniLED**®

### Disclaimer

The published information is checked to be as accurate as possible, however Triolight B.V. or any reseller of liniLED® cannot be held liable for any damages resulting from misprints, errors, modifications or outdated information. No legal rights can be derived from this document. Triolight B.V. reserves the right to modify the information without informing the customers. Please check for the latest version on www.liniLED.com. This product should not be used in applications, devices or systems where incorrect operation of the product may result in personal injury (includes emergency lighting) without written permission from the board of Triolight B.V. If nevertheless used in such applications, devices or systems, Triolight B.V. cannot be held liable for any resulting injury. liniLED® is a registered trademark of Triolight B.V.