

Index

TECHNICAL SPECIFICATIONS	2
BENDING RADIUS	2
PHOTOMETRIC INFORMATION	3
POWER CONSUMPTION	3
MAXIMUM CABLE LENGTH	4
POWER AND CONNECTION DIAGRAM	5
AREA ADVICE	6
SYMBOLS	7

Side Tunable (Warm) White 1200

The liniLED® Side Tunable (Warm) White 1200 LED strip (IP40) can be adjusted to a colour temperature range between 2200K-3500K or 2700K-6500K. Thanks to the unique co-extrusion technology and the built-in reflection, an optimal light effect from the side is guaranteed. Therefore the liniLED $^{\! \circ}$ Side Tunable White 1200 LED strip is ideal for indoor and outdoor usage in round shaped coves, around pillars, etc. Combine with either the IP67 or IP68 solution.

In order to power liniLED® products safely, it is absolutely necessary to operate them with an electronically stabilized power supply protected against short circuits, overload and overheating.

To ease the luminaire/installation approval, electronic control gear for liniLED® products should carry the CE mark. Preferably a controller from the liniLED® Control Range. In Europe, the declarations of conformity must include the following standards: CE: EN 55015, IEC 61547 and IEC 61000-3-2.

For the latest version of this datasheet, visit our website: www.liniLED.com

USPs

Tunable white 2700K - 6500K for dynamic white applications

Extra-long lifetime – 60,000 h (L70B50)

Dimmable with PWM technology

Single piece reel-to-reel technology

Unique co-extrusion technology (hollow chamber)

IP40 (IP67 with liniLED Top IP67 Kit)

Very flexible & cuttable (bend radius > 30 mm)

Effective heat dissipation

Excellent lumen/Watt ratio

Available in long lengths

UV, frost, seawater & chlorine vapour resistant

Extensive range of accessories Plug & Play

Made in Europe

Available colours

Colour

Description

White 2200K - 3500K

liniLED® Side Tunable Warm White 1200

White 2700K - 6500K

liniLED® Side Tunable White 1200





































Technical specifications

	2200K - 3500K	2700 - 6500K				
	Tunable Warm White 1200	Tunable White 1200				
Product code [m]	12469	11993				
Power (24V DC)	11.3 W/m	10.3 W/m				
Power (25V DC)	11.8 W/m	10.7 W/m				
CCT ¹	2200 - 3500K	2700 - 6500K				
CRI	>80	>80				
Luminous flux ¹	709 lm/m	681 lm/m				
Luminous efficiency ¹	63 lm/W	66 lm/W				
Spool length	Max. 45 m					
Section length	75 mm					
LED type	3014					
Number of LEDs	12 per section/160 per metre					
Max. connection length ⁴	9 m					
Min. operating voltage	23V DC					
Max. operating voltage	25V DC					
Beam angle	55°					
Dimensions	12 x 12 mm					
Dimmable	PWM dimming, 24V DC Common Anode					
MacAdam Steps	3 MacAdam ellipse per single channel, resulting in combined values of up to 3.8					
Weight	150 gram per metre					
Expected lifetime	L80/B10 > 60,000 hrs @ Tc = 40°C					
Ingress protection	IP40/IP67/IP68					
Storage temperature	-30°C 55°C					
Operating temperature ²	-30°C 55°C					
Minimum bending radius	30 mm					
CCT Warm White	2173 K	2717 K				
Power 2700 K	6.1 W/m	5.3 W/m				
Flux 2700 K	363 lm/m	358 lm/m				
CCT Cold White	3380 K	6714 K				
Power 6500 K	5.2 W/m	5.0 W/m				
Flux 6500 K	402 lm/m	368 lm/m				

¹ Typical measured values are given, which due to tolerances in components and production process can vary up to 10%.

² Max. connection length between -30°C and -20°C is 6.3 metres.

³ Both channels @ 100% = 4000K (TW) / 2700K (TWW)

⁴ UL certification allows an operable length of TWW; max 8.4 m.

Products drawings



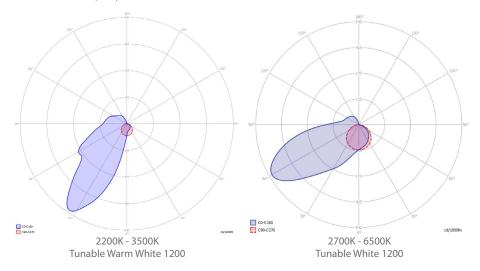


Photometric information

In the process of lighting design and calculations, the luminous flux and beam angle alone are not enough information to create a representative and realistic calculation or render. There is one set of photometric files for a one metre length of LED strip and one for a segment length, that corresponds to the cutting length of each LED strip type. Using the one metre data, quick calculations and long lengths can be simulated with photometric software. The segment data allows very detailed simulations, even curved lines can be approached in high detail.

The information on the website is available in two different file formats:

- Eulumdat (*.ldt)
- IES LM-63-1995 (*.ies)



Power consumption

To power the liniLED® LED strips and lighting fixtures, a power supply from the liniLED® Power assortment can be selected. Selection of the correct power supply must be done by taking the total requested power and the environment into account.

The total power consumption can be calculated by summing the requested power of all connected products. To calculate the power consumption of a single length of LED strip, use the equation below. The typical equation is valid if the product is supplied by a 24 V DC constant voltage power supply. If the output voltage of a power supply is increased, the power consumption will increase with the same ratio and needs to be corrected by using the optional part of the equation found between brackets.

$$P_{STRIP} = P_{PRODUCT} \times X_{LENGTH} \times 110\% \left[\times \frac{U_{SUPPLY}}{24} \right]$$

PSTRIP Calculated power consumption of one LED strip in Watt

Typical power consumption in Watt per metre of the selected LED strip **P**_{PRODUCT}

This value can be found under 'Product characteristics' on page 2

 $\mathbf{X}_{\mathit{LENGTH}}$ Length of the connected LED strip in metres

Safety margin to buffer differences over all production batches 110%

Optional:

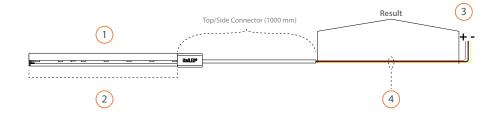
Set supply voltage of the power supply in Volt U_{SUPPLY} 24 Nominal supply voltage of liniLED® in Volt



Maximum cable length

- 1 = Select colour temperature.
- 2 = Select LED strip length.
- **3** = Select output voltage.
- **4** = Select cable cross section.

Result = Maximum cable length based on the cable thickness and power supply voltage.



1. Colour temperature

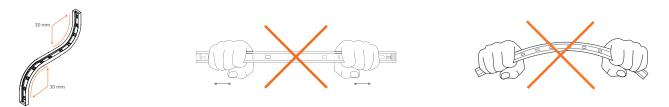
2700K-6500KTW 1200

2. LED strip length		1	1 m		2 m		5 m		9 m	
3. Voltage		24 V DC	25 V DC							
4. Cable cross section	0.50 mm² - 0.035 Ω/m	37.5 m	73.2 m	18.1 m	36.0 m	6.5 m	13.6 m	3.0 m	7.0 m	
	0.75 mm² - 0.023 Ω/m	56.3 m	110.0 m	27.2 m	54.0 m	9.7 m	20.4 m	4.5 m	10.5 m	
	1.00 mm² - 0.018 Ω/m	74.9 m	146.2 m	36.2 m	71.8 m	12.9 m	27.2 m	6.0 m	14.0 m	
	1.50 mm² - 0.012 Ω/m	112.7 m	219.9 m	54.4 m	108.0 m	19.5 m	40.9 m	9.1 m	21.0 m	
	2.50 mm² - 0.007 Ω/m	187.6 m	366.0 m	90.6 m	179.8 m	32.4 m	68.1 m	15.1 m	35.0 m	

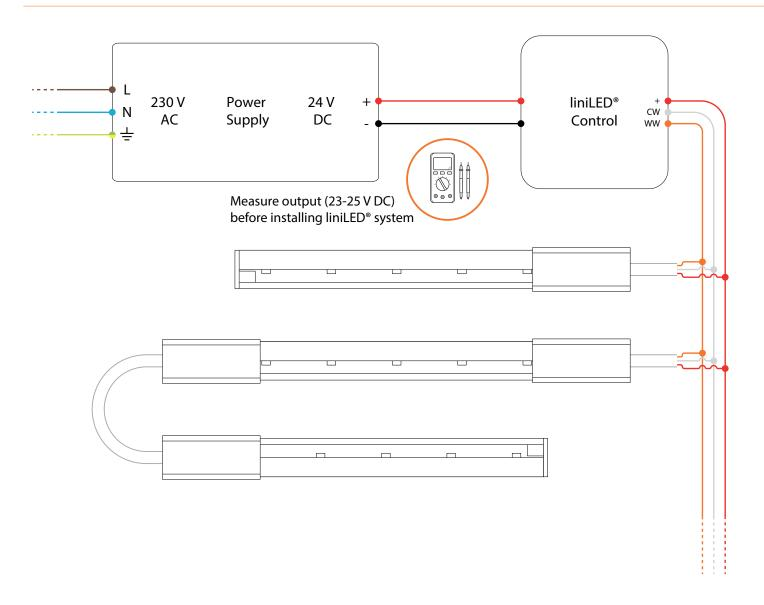
⚠ Note: Calculations are based on a standard connector with 1 metre cable (0.5 mm²).



Maximum bending radius is 30 mm. Solely bend up or downward. Do not compress, stretch or bend the LED strip sideways.

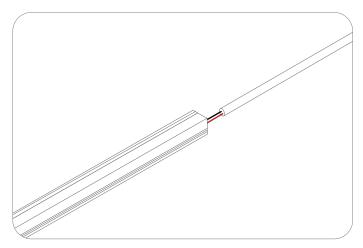


Power and connection diagram

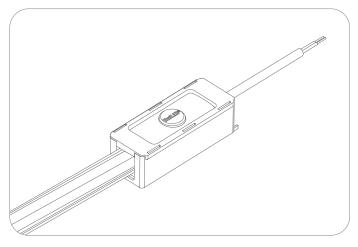


Area advice

Depending on the installation area of the liniLED® LED strip we offer a range of IP40 and IP68 solutions to cope with external factors. Below the different connectors are displayed for use in different environments. See corresponding pages or individual product manual for further instructions.

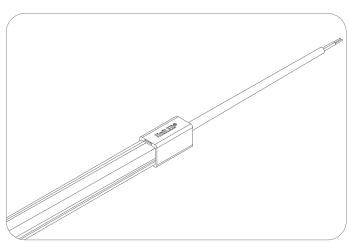


Indoor environment | (IP20) Solder

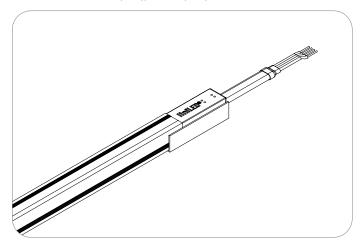


Wet environment | (IP68) | liniLED® Cast Joint IP68 Product code: 11533

See Manual liniLED® Cast Joint IP68 for installation instructions.



Indoor environment | (IP40) | IiniLED® Side Connector set. Product code: 11202 (1 m), 11203 (5 m)



Submersible, chlorine resistant \mid (IP68) \mid Welded Connector Product code: 12293 1m 12294 5m

The connector is pre-assembled to the LED strip.

Symbols



Manufacturer's declaration that the product meets the applicable EC directives.



Suitable for mounting on all surfaces and suitable to cover with insulating material.



Restriction of Hazardous Substances (RoHS): product complies with the RoHS directive and each homogeneous material does not exceed the limits for the materials mentioned under the RoHS directive (Pb, Hg, Cd, Cr6+, PBB and PBDE).



This product can be both IP40 and IP68 depending on the configuration and application. See the documentation for the exact IP rating.



Protected against impact energy of 5 joules.



Bending of the LED strip is possible with a radius of \geq 30 millimetres in the specified direction.



Operating voltage of 24 V DC.



Electrical appliance class III: this product is designed to be supplied from an extra-low voltage ($\le 60.0 \text{ V}$ DC or $\le 42.4 \text{ V}$ AC).



Product is resistant against ultraviolet (UV) light or sunlight. Non-UV resistant products can degrade or discolour fast when exposed to UV light.



Product can be cleaned with normal cleaning agents.



This product can be stored and used below 0 degrees Celsius. Verify the minimum storage and operating temperature in the datasheet or manual for the lowest temperature allowed.



This product can be applied in seawater and its environment. Elements in seawater will have no harmful effect on the product. For chemical specifications of these elements see the liniLED® material sheet. Verify the IP rating for proper use.



This product can be applied inside swimming pool environments. Elements in the air will have no harmful effect on the product. For chemical specifications of these elements see the liniLED® material sheet. Verify IP rating for proper use.



This product is available on request and can be applied submerged in swimming pools and their environment. Disinfectants will have no harmful effect on the product. For chemical specifications of these elements see the liniLED® material sheet. Verify IP rating for proper use.



The CRI value of this product is 80 or higher.



The binning tolerance of this product is 3 MacAdam.



This product needs to be disposed of separately from normal household waste so it can be recycled. Verify the IP rating for proper use.



System guarantee of 5 years when the complete system consist of liniLED® products with the 5 years system warranty logo. Terms & conditions apply.



Disclaimer The published information is checked to be as accurate as possible, however Triolight B.V. or any reseller of liniLED® cannot be held liable for any damages resulting from misprints, errors, modifications or outdated information. No legal rights can be derived from this document. Triolight B.V. reserves the right to modify the information without informing the customers. Please check for the latest version on www.liniLED.com. This product should not be used in applications, devices or systems where incorrect operation of the product may result in personal injury (includes emergency lighting) without written permission from the board of Triolight B.V. If nevertheless used in such applications, devices or systems, Triolight B.V. cannot be held liable for any resulting injury. liniLED® is a registered trademark of



Triolight B.V.