# 

#### Index

TECHNICAL SPECIFICATIONS	2
BENDING RADIUS	2
PHOTOMETRIC INFORMATION	3
POWER CONSUMPTION	3
MAXIMUM CABLE LENGTH	4
POWER AND CONNECTION DIAGRAM	5
AREA ADVICE	б
SYMBOLS	7

The liniLED<sup>®</sup> Top Photon 1200 LED strip (IP40) is a high quality, flexible LED strip with a unique co-extrusion technology. The combination of high quality and exceptional flexibility, allows for an endless range of indoor and outdoor applications. Combine with either the IP67 or IP68 solution.

In order to power liniLED<sup>®</sup> products safely, it is absolutely necessary to operate them with an electronically stabilized power supply protected against short circuits, overload and overheating.

To ease the luminaire/ installation approval, electronic control gear for liniLED<sup>®</sup> products should carry the CE mark. Preferably a controller from the liniLED<sup>®</sup> Control Range. In Europe, the declarations of conformity must include the following standards: CE: EN 55015, IEC 61547 and IEC 61000-3-2.

For the latest version of this datasheet, visit our website: www.liniLED.com

#### USPs

#### Made in Europe

- Unique co-extrusion technology (hollow chamber)
- IP40 (IP68 with liniLED® Top Welded Connector
- Very flexible (bend radius > 30 mm)
- Dimmable
- Effective heat dissipation
- Excellent lumen/ Watt ratio
- Available in long lengths
- UV, frost, seawater & chlorine vapour resistant
- Available in various white colours
- Extensive range of accessories
- Plug & Play

#### Available colours

#### Colour

Flame White 2000K
Ultra Warm White 2400K
Extra Warm White 2700K
Warm White 3000K
Natural White 4000K
Cold White 6500K

#### Description

liniLED® Top FW 2000K Photon 1200 liniLED® Top UWW 2400K Photon 1200 liniLED® Top EWW 2700K Photon 1200 liniLED® Top WW 3000K Photon 1200 liniLED® Top NW 4000K Photon 1200



## **Technical specifications**

	Flame White 2000K	Ultra Warm White 2400K	Extra Warm White 2700K	Warm White 3000K	Natural White 4000K	Cold White 6500K		
Product code [m]	11980	11981	11982	11983	11984	11985		
Power (24 V DC)	10.6 W/m	10.6 W/m	8.9 W/m	8.9 W/m	8.1 W/m	8.1 W/m		
Power (25 V DC)	11 W/m	11 W/m	9.3 W/m	9.3 W/m	8.4 W/m	8.4 W/m		
CRI	> 80	> 80	> 80 (>90) <sup>1</sup>	> 80 (>90) <sup>1</sup>	> 80 (>90) <sup>1</sup>	> 80		
Luminous flux	811 lm/m	958 lm/m	997 lm/m	1023 lm/m	1008 lm/m	1003 lm/m		
Luminous efficiency	77 lm/W	90 lm/W	112 lm/W	115 lm/W	124 lm/W	124 lm/W		
Spool length	Max. 45 m							
Section length	10 cm							
LED	Nichia							
Number of LEDs	7 per section/70 per metre							
Max. connection length	9 m							
Operating voltage	24 V DC							
Max. operating voltage	25 V DC							
Beam angle	110°							
Dimensions	12 x 6 mm							
Dimmable	PWM dimming, 24 V DC Common Anode							
Binning	± 50K							
Weight	70 gram per metre							
Material	PVC (for chemical resistance please visit our website www.liniLED.com)							
Expected lifetime	B50/L70 > 60,000 hours @ $T_c = 40 ^{\circ}C$							
Degree of protection (IP)	IP40 (IP68 with liniLED® Top mirror welded connector)							
Storage temperature	-40 °C 55 °C							
Operating temperature	-30 ℃ 55 ℃ <sup>2</sup>							
Minimal bending radius	30 mm							

<sup>1</sup> CRI >90 available on request.

<sup>2</sup> Max. connection length between -30 °C and -20 °C is 7 metres.



<u>-</u> -		0 • 🗖 0				12
↓ 14.3 → ↓						Ť

- 100

### **Bending radius**

Maximum bending radius is 30 mm. Solely bend up or downward. Do not compress, stretch or bend the LED strip sideways.





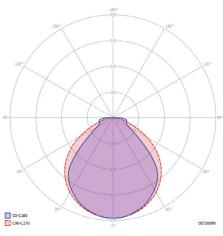


#### **Photometric information**

In the process of lighting design and calculations, the luminous flux and beam angle alone are not enough information to create a representative and realistic calculation or render. There is one set of photometric files for a one metre length of LED strip and one for a segment length, that corresponds to the cutting length of each LED strip type. Using the one metre data, quick calculations and long lengths can be simulated with photometric software. The segment data allows very detailed simulations, even curved lines can be approached in high detail.

The information on the website is available in two different file formats:

- Eulumdat (\*.ldt)
- IES LM-63-1995 (\*.ies)



#### **Power consumption**

To power the liniLED<sup>®</sup> LED strips and lighting fixtures, a power supply from the liniLED<sup>®</sup> Power assortment can be selected. Selection of the correct power supply must be done by taking the total requested power and the environment into account.

The total power consumption can be calculated by summing the requested power of all connected products. To calculate the power consumption of a single length of LED strip, use the equation below. The typical equation is valid if the product is supplied by a 24 V DC constant voltage power supply. If the output voltage of a power supply is increased, the power consumption will increase with the same ratio and needs to be corrected by using the optional part of the equation found between brackets.

$$P_{\text{strip}} = P_{\text{product}} \times X_{\text{length}} \times 110\% \left[ \times \frac{U_{\text{supply}}}{24} \right]$$

**P**<sub>STRIP</sub> Calculated power consumption of one LED strip in Watt

**P**<sub>PRODUCT</sub> Typical power consumption in Watt per metre of the selected LED strip

This value can be found under 'Product characteristics' on page 2

- $X_{_{LENGTH}}$  Length of the connected LED strip in metres
- 110% Safety margin to buffer differences over all production batches

Optional:

 $m{U}_{_{\mathrm{SUPPLY}}}$  Set supply voltage of the power supply in Volt

24 Nominal supply voltage of liniLED<sup>®</sup> in Volt

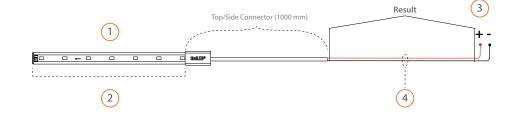
1 = Select colour temperature.

2 = Select LED strip length.

**3** = Select output voltage.

4 = Select cable cross section.

Result = Maximum cable length based on the cable thickness and power supply voltage.



19.1 m

31.8 m

40.3 m

67.1 m

1. Colour temperature		Photon 120	0						
2. LED strip length		1 m		2 m		5 m		9	
3. Voltage		24 V DC	25 V DC	24 V DC	25 V DC	24 V DC 25 V DC		24 V DC	
4. Cable cross section	<b>0.50 mm²</b> - 0.035 Ω/m	36.9 m	72.1 m	17.8 m	35.4 m	6.3 m	13.4 m	2.9 m	
	<b>0.75 mm²</b> - 0.023 Ω/m	55.6 m	108.5 m	26.8 m	53.3 m	9.5 m	20.1 m	4.4 m	
	<b>1.00 mm² -</b> 0.018 Ω/m	73.9 m	144.3 m	35.6 m	70.8 m	12.7 m	26.8 m	5.9 m	

217.1 m

361.4 m

53.6 m

89.3 m

106.6 m

177.4 m

111.2 m

185.1 m

▲ Note: Calculations are based on a standard connector with 1 metre cable (0.5 mm<sup>2</sup>).

**1.50 mm²** - 0.012 Ω/m

**2.50 mm²** - 0.007 Ω/m

# **liniLED**®

9 m

8.9 m

14.8 m

25 V DC

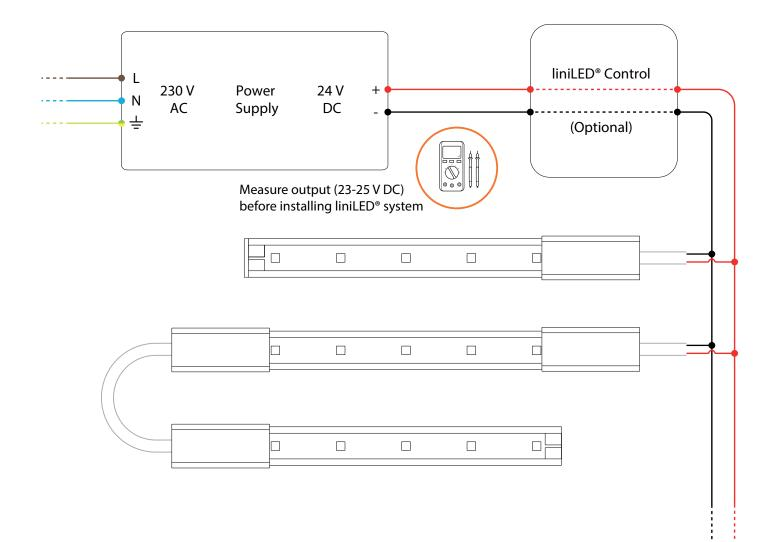
6.8 m

10.3 m

13.7 m

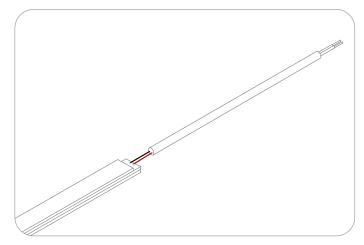
20.6 m

34.4 m

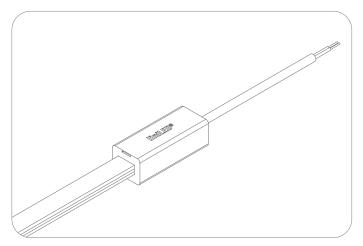


#### Area advice

Depending on the installation area of the liniLED<sup>®</sup> LED strip we offer a range of IP40, IP67 and IP68 solutions to cope with external factors. Below the different connectors are displayed for use in different environments. See corresponding pages or individual product manual for further instructions.

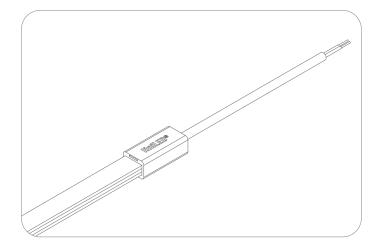




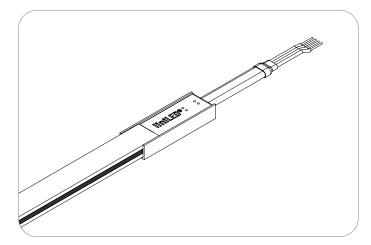


Wet environment | (IP67) | liniLED<sup>®</sup> Top IP67 Kit Product code: 11490

See Manual liniLED® Top IP67 Kit for installation instructions.



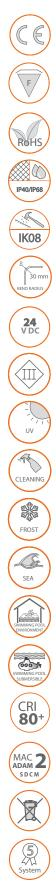
Indoor environment | (IP40) | IiniLED® Top Connector set. Product code: 11200 (1 m), 11201 (5 m)



Submersible, chlorine resistant | (IP68) | Welded Connector Product code: 12296 1m 12297 5m

The connector is pre-assembled to the LED strip.

#### **Symbols**



Manufacturer's declaration that the product meets the applicable EC directives.

Suitable for mounting on all surfaces and suitable to cover with insulating material.

Restriction of Hazardous Substances (RoHS): product complies with the RoHS directive and each homogeneous material does not exceed the limits for the materials mentioned under the RoHS directive (Pb, Hg, Cd, Cr6+, PBB and PBDE).

This product can be both IP40 and IP68 depending on the configuration and application. See the documentation for the exact IP rating.

Protected against impact energy of 5 joules.

Bending of the LED strip is possible with a radius of  $\geq$  30 millimetres in the specified direction.

Operating voltage of 24 V DC.

Electrical appliance class III: this product is designed to be supplied from an extra-low voltage ( $\leq 60.0$  V DC or  $\leq 42.4$  V AC).

Product is resistant against ultraviolet (UV) light or sunlight. Non-UV resistant products can degrade or discolour fast when exposed to UV light.

Product can be cleaned with normal cleaning agents.

This product can be stored and used below 0 degrees Celsius. Verify the minimum storage and operating temperature in the datasheet or manual for the lowest temperature allowed.

This product can be applied in seawater and its environment. Elements in seawater will have no harmful effect on the product. For chemical specifications of these elements see the liniLED<sup>®</sup> material sheet. Verify the IP rating for proper use.

This product can be applied inside swimming pool environments. Elements in the air will have no harmful effect on the product. For chemical specifications of these elements see the liniLED<sup>®</sup> material sheet. Verify IP rating for proper use.

This product is available on request and can be applied submerged in swimming pools and their environment. Disinfectants will have no harmful effect on the product. For chemical specifications of these elements see the liniLED® material sheet. Verify IP rating for proper use.

The CRI value of this product is 80 or higher.

White colour consistency up to 2 SDCM ellipse over an entire single strip length. LEDs used are single BIN 3 SDCM ellipse, but their careful combination in a LED strip during the production process, results in a mixed light through a diffusive material which is within a 2 SDCM ellipse (probability >90%). Due to variability this is not legally binding. The guaranteed colour consistency can be found in the technical specifications.

This product needs to be disposed of separately from normal household waste so it can be recycled. Verify the IP rating for proper use.

System guarantee of 5 years when the complete system consist of liniLED® products with the 5 years system warranty logo. Terms & conditions apply.

## **liniLED**®

#### Disclaimer

The published information is checked to be as accurate as possible, however Triolight B.V. or any reseller of liniLED® cannot be held liable for any damages resulting from misprints, errors, modifications or outdated information. No legal rights can be derived from this document. Triolight B.V. reserves the right to modify the information without informing the customers. Please check for the latest version on www.liniLED.com. This product should not be used in applications, devices or systems where incorrect operation of the product may result in personal injury (includes emergency lighting) without written permission from the board of Triolight B.V. If nevertheless used in such applications, devices or systems, Triolight B.V. cannot be held liable for any resulting injury. liniLED® is a registered trademark of Triolight B.V.

# liniLED<sup>®</sup>